# **GLOBAL SOURCING** CALIFORNIA MANUFACTURING



Shaxon Industries, Inc.

PREMISE WIRING PRODUCTS

FIBER OPTIC CONNECTIVITY

BULK CABLE & CONNECTORS

PERIPHERAL CABLES

O.E.M / CUSTOM CABLES


AUDIO / VIDEO CABLES

Customer Service, Quality Products & Custom Manufacturing Since 1978

4852 E. La Palma Ave. Anaheim CA 92807 • Phone: (800) 345-8295 • Fax: (800) 345-5106 • www.shaxon.com

# Spectrum<sup>™</sup> CATEGORY 5e PRODUCTS

B



- **12** Patch Cables
- 17 Patch Panels, Keystone Jacks & Couplers
- 18 Ultra High-density Patch Panels
- 19 Ultra High-density Feed-through Panels
- 20 Telco Patch Panels & Harmonicas
- 21 Trunk & Hydra Cables
- 22 **II0 Wiring Products**
- 24 Industrial/All Weather Products

## Spectrum<sup>™</sup> CATEGORY 5e PATCH CABLES

#### Spectrum<sup>™</sup> Category 5e 350MHz premium patch cables offer the following features and benefits:

- Injection-molded boots for Category 5e bend radius requirements and sealing of the plug/cable interface
- Flush mold design to allow booted patch cables to be installed side by side in high-density patch fields

1ft

- Short body plugs for minimal "de-twisting" of the cable pairs during manufacturing
- 24AWG stranded construction for maximum flexibility
- Compliant with EIA/TIA Category 5e specifications

Replace zz with custom length and replace xx-X with color code below. Place an X at the end of the part number to order a crossover cable.

### Spectrum<sup>™</sup> CATEGORY 5e STRANDED PATCH CABLES. FLUSH MOLDED BOOT STYLE

PATCH CABLES, FLUSH
UL624M801xx-XF
UL624M802xx-XF
UL624M803xx-XF
UL624M804xx-XF
UL624M805xx-XF
UL624M806xx-XF
UL624M807xx-XF
UL624M810xx-XF
UL624M814xx-XF
UL624M815xx-XF
UL624M820xx-XF
UL624M825xx-XF
UL624M850xx-XF
UL624M875xx-XF
UL624M8100xx-XF
C624M8zzxx-XF



### Spectrum<sup>™</sup> CATEGORY 5e STRANDED PATCH CABLES. NON-BOOTED STYLE

1ft	
2ft	
3 <del>ft</del>	
4ft	
5ft	
6ft	
7 <del>ft</del>	
10ft	1
14ft	and a
15ft	
20ft	Non-booted Style
25ft	
50ft	
75ft	
100 <del>ft</del>	
Custom l	ength
	1ft 2ft 3ft 4ft 5ft 6ft 7ft 10ft 14ft 15ft 20ft 25ft 50ft 75ft

Boot Style and Color Code	10	33				30		-	and the second s	5	
Color	Clear Boot	Gray	Blue	White	Red	Black	Green	Yellow	Orange	Pink	Purple
MOLDED BOOT STYLE	xx-C	GY-3	BU-8	WT-6	RD-5	BK-1	GN-4	YL-7	OR-9	РК-В	PR-A
NON-BOOTED STYLE	N/A	GY	BU	ωт	RD	вк	GN	YL	OR	РК	PR



Custom length



# **CATEGORY 5e CUSTOM PATCH CABLES**

All cable is 24AWG unless otherwise listed. Replace zz with custom length. Place an X at the end of the part number to order a crossover cable. Contact the factory for boot & cable color choices.

### Spectrum<sup>™</sup> CATEGORY 5e PATCH CABLE,

Molded Finger Boot StyleC624M8zzGY-3GStranded, PVC, grayC625M8zzGY-3GSolid, PVC, gray



## Spectrum<sup>™</sup> CATEGORY 5e PATCH CABLE,

#### **ASSEMBLED FINGER BOOT STYLE**

C624-8zzGY-CG C625-8zzGY-CG C625P-8zzGY-CG Stranded, PVC, gray jacket, clear boot Solid, PVC, gray jacket, clear boot Solid, plenum, gray jacket, clear boot



### Spectrum<sup>™</sup> CATEGORY 5e PATCH CABLES,

MOLDED BOOT STYLE C625M8zzGY-3B Solid, PVC, gray

Spectrum<sup>™</sup> CATEGORY 5e PATCH CABLES, FLUSH MOLDED BOOT STYLE C625M8zzGY-3F Solid, PVC, gray

### Spectrum<sup>™</sup> CATEGORY 5e PATCH CABLE,

#### SLIDE-ON BOOT STYLE C624-8zzGY-3B C625-8zzGY-3B C625P-8zzGY-3B

Stranded, PVC, gray Solid, PVC, gray Solid, plenum, gray

## Spectrum<sup>™</sup> CATEGORY 5e PATCH CABLE,

NON-BOOTED STYLE C625-8zzGY C625P-8zzGY

Solid, PVC, gray Solid, plenum, gray









(800) 345-8295 sales@shaxon.com





Shaxon Industries, Inc.

|3

## Spectrum<sup>™</sup> CATEGORY 5e PATCH CABLES

Replace zz with custom length. Place an X at the end of the part number to order a crossover cable. Contact the factory for boot & cable color choices.






## Spectrum<sup>™</sup> CATEGORY 5E 60° MOLDED 24AWG PATCH CABLES

Spectrum<sup>™</sup> Category 5e Molded 60° Angled patch cables (M6A) offer a unique solution for installation environments with tight space requirements. M6A cables support category 5e bend radius requirements and take up less room in crowded cabinets and racks. 60 degree to standard RJ45 plug and 60 degree to 60 degree are available. Tab up or tab down design can be specified.

C632M8zzBK-1A	RJ45 (tab-up) to RJ45 (tab-down), black
C633M8zzBK-1A	RJ45 (tab-up) to RJ45 (tab-up), black
C634M8zzBK-1A	RJ45 (tab-down) to RJ45 (tab-down), black



## Spectrum<sup>™</sup> CATEGORY 5e 110 24AWG PATCH CABLES

Spectrum<sup>™</sup> Category 5e 110 to 110 and 110 to RJ45 plug patch cords feature direct 110 block connection capability and can interface 110 type connectivity to a female RJ45 jack for various data connection requirements.

C611-8zzGY	4-pair 110 to RJ45 cable, gray
C611-4zzGY	2-pair 110 to RJ45 cable, gray
C611-2zzGY	1-pair 110 to RJ45 cable, gray
C610-8zzGY	4-pair 110 to 4-pair 110 cable, gray
C610-4zzGY	2-pair 110 to 2-pair 110 cable, gray
C610-2zzGY	1-pair 110 to 1-pair 110 cable, gray



Shaxon Industries, Inc.



(800) 345-8295 sales@shaxon.com

## **KEYSTONE & FEMALE PATCH CABLES**

Replace zz with custom length. Contact the factory for boot & cable color choices.

## Spectrum<sup>™</sup> CATEGORY 5e 24AWG STRANDED KEYSTONE PATCH CABLES

Spectrum<sup>™</sup> Category 5e keystone outlet compatible cables offer an innovative solution for plug and play patching. Molded keystone outlet cables (MKO6) and assembled keystone outlet cables are fully terminated and tested at the factory and need only to be plugged into a keystone panel or plate in the field for to create a pre-terminated data run. MKO6 cables are available in plug to jack or plug to plug versions.



Assembled keystone

C603-8zzGY	Assembled female keystone to non-booted RJ45 plug cable, gray
C603-8zzGY-X	Assembled female keystone to non-booted RJ45 plug crossover cable, gray
C615M8zzGY-3F	Molded female keystone to molded-boot RJ45 plug cable, gray
C615M8zzGY-3FX	Molded female keystone to molded-boot RJ45 plug crossover cable, gray
C614M8zzGY	Molded female keystone to molded female keystone cable, gray
C614M8zzGY-X	Molded female keystone to molded female keystone crossover cable, gray
C617M8zzGY	Molded female keystone to 4-pair 110 cable, gray

## Spectrum<sup>™</sup> CATEGORY 5e 24AWG STRANDED MOLDED FEMALE PATCH CABLES

Spectrum<sup>™</sup> Category 5e over-molded female RJ45 jack (OFJ6) to RJ45 plug patch cords feature a rugged RJ45 female mold for extension and conversion cable applications. OFJ6 cables are available in plug to jack or plug to plug versions and can be built in custom lengths and colors.

C613M8zzGY-3F C613M8zzGY-3FX C612M8zzGY C612M8zzGY-X C616M8zzGY Male to female cable, gray Male to female crossover cable, gray Female to female cable, gray Female to female crossover cable, gray Female RJ45 to 4-pair 110 cable, gray



Male to female



Female to female

## Spectrum<sup>™</sup> CATEGORY 5e 26AWG STRANDED SHIELDED MOLDED FEMALE PATCH CABLES

C613SM8zzGY-3F C613SM8zzGY-3FX C612SM8zzGY C612SM8zzGY-X

Male to female cable, gray Male to female crossover cable, gray Female to female cable, gray Female to female crossover cable, gray





Female to female, shielded

(800) 345-8295 sales@shaxon.com



Shaxon Industries, Inc.

Male to female, shielded



# Shielded Patch Cables

#### Spectrum<sup>™</sup> Category 5e STP 350MHz shielded patch cables offer the following features and benefits:

- Injection-molded boots for Category 5e bend radius requirements and sealing of the plug/cable interface
  Flush mold designs (on applicable patch cables) to allow side-by-side installation of booted patch cables in high-density patch fields
- Short body plugs for minimal untwisting of the cable pairs during manufacturing
- 26AWG stranded construction for maximum flexibility
- 24AWG solid on applicable PVC or plenum cables
- Aluminum foil Mylar shield
- Fully shielded RJ45
- Compliant with EIA/TIA Category 5e specifications



Replace xx-X with color code and zz with custom length. Add an X at the end of the part number for crossover cable.

Boot Style and Color Code Key	33	-	-		-	12	Ser la companya de la	1
Color	Gray	Blue	White	Red	Black	Green	Yellow	Orange
MOLDED BOOT STYLE	GY-3	BU-8	WT-6	RD-5	BK-1	GN-4	YL-7	OR-9
NON-BOOTED STYLE	GY	BU	wт	RD	ВК	GN	YL	OR



## Spectrum<sup>™</sup> CATEGORY 5e 350MHz STRANDED SHIELDED MOLDED FLUSH BUMP SNAGLESS BOOT PATCH CABLES

1ft 3ft 5ft 7ft

UL626SM801xx-xF
UL626SM803xx-xF
UL626SM805xx-xF
UL626SM807xx-xF
UL626SM810xx-xF
UL626SM814xx-xF
UL626SM825xx-xF
UL626SM850xx-xF
UL626SM875xx-xF
UL626SM8100xx-xF
C626SM8zzxx-xF

10ft 14ft 25ft 50ft 75ft 100ft Custom length



Spectrum<sup>™</sup> CATEGORY 5e 350MHz 24AWG SOLID, SHIELDED, MOLDED BOOT PATCH CABLES C625SM8zzxx-xB PVC C625SMP8zzxx-xB Plenum



Spectrum<sup>™</sup> CATEGORY 5e 350MHz 26AWG STRANDED, SHIELDED, MOLDED NO BUMP PATCH CABLE C626SM8zzxx-XM PVC



Spectrum<sup>™</sup> CATEGORY 5e 350MHz 24AWG SOLID, SHIELDED, NON-BOOTED

PATCH CABLES C625S-8zzxx C625SP-8zzxx

PVC Plenum







# PATCH PANELS, KEYSTONE JACKS & COUPLERS

Shaxon's Spectrum<sup>™</sup> Category 5e patch panels support high-speed 1000Base-T, ATM and Gigabit Ethernet networking requirements.



## Spectrum<sup>™</sup> CATEGORY 5e 110 PATCH PANELS

Rack mount premise distribution panel Features 50μ modular jacks, fully enclosed PC boards, nylon zip ties and a light duty 110 tool.

 Part Number
 Description
 Dimensions (H x W x D)

 MP155HA128
 12 port
 1.75in x 19in x 2in, 1U

 MP155HA248
 24 port
 1.75in x 19in x 2in, 2U

 MP155HA488
 48 port
 3.5in x 19in x 2in, 2U

 MP155HA968
 96 port
 7in x 19in x 2in, 4U

 Compatible with 568A/B wiring
 568A/B wiring



Retail Packaging available on many of our Category 5e patch panel products!



### Spectrum<sup>™</sup> CATEGORY 5e 110 MINI WALL MOUNT PATCH PANEL

Wall mount premise distribution panel Features include S89D bracket,  $50\mu$  modular jacks, fully enclosed PC boards and a light duty 110 tool.

Part NumberDescriptionDimensions (H x W x D)**MP155MA128**12 Port3.37in x 10in x 1.88inCompatible with 568A/B wiring



## Spectrum<sup>™</sup> CATEGORY 5e 110 KEYSTONE JACK BM603x810

Keystone jack, 568A/B Replace x with: B for black, U for blue, GY for gray, G for green, I for ivory, O for orange, PR for purple, R for red, W for white, Y for yellow



#### Spectrum<sup>™</sup> CATEGORY 5e KEYSTONE COUPLER BM603B-IC8

Feed-through coupler, black



#### Spectrum<sup>™</sup> CATEGORY 5e SHIELDED KEYSTONE JACK BM603SH810

Shielded keystone jack, 568A/B



## Spectrum<sup>™</sup> CATEGORY 5e SHIELDED KEYSTONE COUPLER

**BM603S-IC8** Shielded, feed-through coupler



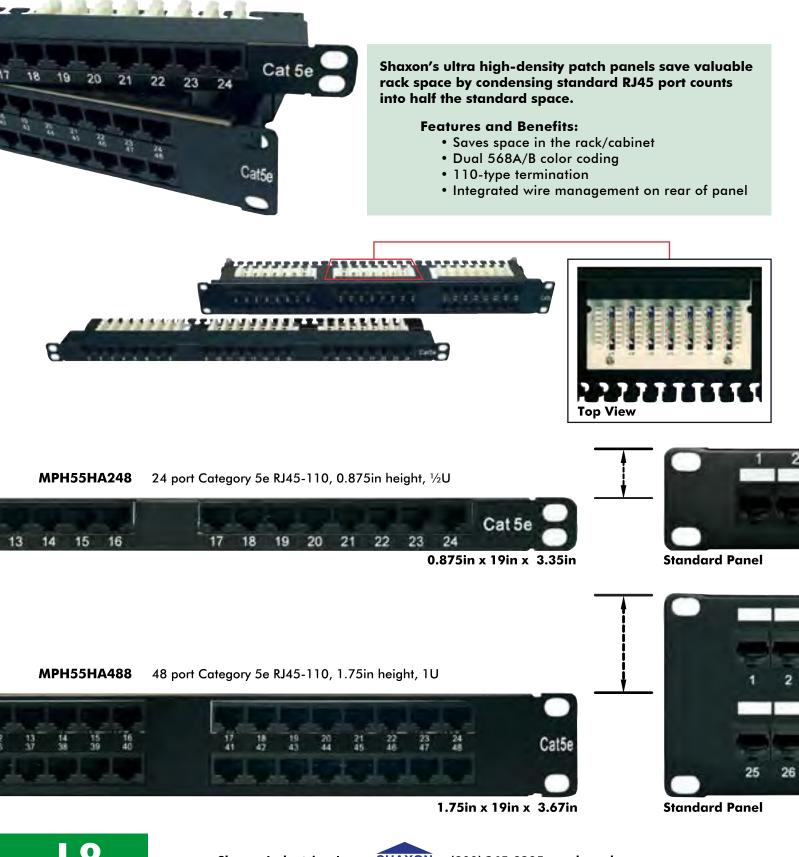
(800) 345-8295 sales@shaxon.com



Shaxon Industries, Inc.



# **ULTRA HIGH-DENSITY PATCH PANELS**





# **ULTRA HIGH-DENSITY FEED-THROUGH PANELS**



Shaxon's ultra high-density 48 port RJ45 feed-through panels offer space optimization in any rack or cabinet application. Convenient feed-through coupler design connects RJ45 patch cables from front ports to back ports and allows the installation of a cross-connect without the complexity and labor of a punch-down-type panel. Integrated wire management helps route and secure cable to improve reliability and facilitate moves, adds and changes.

#### **Features and Benefits:**

- Ultra high-density design saves space in racks and cabinets
- Convenient port designation area
- 48 ports in 1 rackspace (1U)
- Panel includes integrated wire management
- Passes Category 5e channel with minimum of 3db headroom in cross-connect applications
- Integrated wire management is removable for use with conventional duct-style horizontal managers

 MPFVH-488-C5E
 48 ports, loaded with Category 5e couplers, 1U, markable area for labeling, black powder coat

Shaxon also offers all the standard patch cord and custom patch cord and bundles needed for your installation needs. Contact us at (800) 345-8295, sales@shaxon.com



Shaxon Industries, Inc.



# **TELCO PATCH PANELS & HARMONICAS**

Shaxon's Spectrum<sup>™</sup> Category 5e telco patch panels are a convenient solution for high-speed connectivity. Use pre-terminated or field-terminated 25-pair trunk assemblies to easily connect telco patch panels to telco harmonicas supporting up to 6 (568B) to 12 (10/100 Base-T) users. Also includes color-coded snap in icons.

## Spectrum<sup>™</sup> CATEGORY 5e 568B TELCO PATCH PANELS

Rack mount premise distribution panel

Features 50μ modular jacks, female telco connector andwire management velcro straps.Part NumberDescriptionDimensions (H x W x D)**MP651HA248**24 port, 4 telco1.75in x 19in x 1.3in, 1U

MP651HA488 48 port, 8 telco 3.5in x 19in x 1.3in, 2U

MP651HA968 96 port, 16 telco 7in x 19in x 1.3in, 4U



#### Spectrum<sup>™</sup> CATEGORY 5e 100BASE-T TELCO PATCH PANELS

Rack-mount premise distribution panelFeatures 50µ modular jacks, female telco connector and<br/>wire management velcro straps.Part NumberDescriptionDimensions (H x W x D)MP651HT24424 port, 2 telco3.5in x 19in x 1.3in, 2UMP651HT48448 port, 4 telco3.5in x 19in x 1.3in, 2UMP651HT96496 port, 8 telco7in x 19in x 1.3in, 4U





#### Spectrum<sup>™</sup> CATEGORY 5e 10/100 BASE-T TELCO HARMONICA Wall-mount or stand-alone premise distribution panel Features 50µ modular jacks, female telco connector and wire management velcro strap.

Part Number Description

MH651T-412BF 12 port; pins 1, 2, 3 and 6 are active



## Spectrum<sup>™</sup> CATEGORY 5e 568B TELCO HARMONICA

Wall-mount or stand-alone premise distribution panelFeatures 50µ modular jacks, female telco connectorand wire management velcro strap.Part NumberDescriptionMH651A-8BF6 port





# **25-PAIR TRUNK CABLES & HYDRA CABLES**

Shaxon manufactures a complete line of Category 5e hydra and 25-pair trunk cables using AVAYA<sup>™</sup> connectors. All assemblies can be made in custom lengths with 90°, 110° or 180° hoods.

**TRUNK CABLES:** PVC Voice/Data interface cable, AVAYA<sup>™</sup> connectors Replace zz with custom length. Replace x with P for PVC or T for Plenum.

#### CATEGORY 5e TRUNK, FEMALE TO FEMALE MC5L6x99FFzz 90° female to 90° female

#### **CATEGORY 5e TRUNK, MALE TO MALE**

MC5L6x99MMzz MC5L6x88MMzz MC5L6x11MMzz MC5L6x98MMzz MC5L6x19MMzz MC5L6x18MMzz 90° male to 90° male 180° male to 180° male 110° male to 110° male 90° male to 180° male 110° male to 90° male 110° male to 180° male

#### **CATEGORY 5e TRUNK, MALE TO FEMALE**

MC5L6x99MFzz MC5L6x19MFzz MC5L6x89MFzz 90° male to 90° female 110° male to 90° female 180° male to 90° female

#### **CATEGORY 5e TRUNK, MALE/FEMALE TO NO CONNECTOR**

MC5L6x9NMNzz MC5L6x8NMNzz MC5L6x1NMNzz MC5L6x9NFNzz 90° male to no connector 180° male to no connector 110° male to no connector 90° female to no connector





Hood Types:

90°

Note: Female connectors are only available in 90°.

**HYDRA CABLES:** Voice/Data interface hydra, AVAYA<sup>™</sup> telco Replace z with custom length and replace x with a 9 for 90°, 1 for 110°, 8 for 180°.

#### CATEGORY 5e HYDRA, 90° FEMALE PLENUM

 HF8A4T6-z-6-9T
 6-leg 568B 8-wire RJ45 8C

 HF8E4T6-z-6-9T
 6-leg 568A 8-wire RJ45 8C

 HF4T4T6-z-12-9T
 12-leg 100Base-T, 4-wire RJ45 (1, 2, 3, 6) 4C

#### **CATEGORY 5e HYDRA, 90° FEMALE PVC**

 HF8A4T6-z-6-9P
 6-leg 568B 8 wire RJ45 8C

 HF8E4T6-z-6-9P
 6-leg 568A 8 wire RJ45 8C

 HF4T4T6-z-12-9P
 12-leg 100Base-T, 4 wire RJ45 (1, 2, 3, 6) 4C

#### **CATEGORY 5e HYDRA, MALE PVC**

 HM8A4T6-z-6-xP
 6-leg 568B 8-wire RJ45 8C

 HM8E4T6-z-6-xP
 6-leg 568A 8-wire RJ45 8C

 HM4T4T6-z-12-xP
 12-leg 100Base-T, 4-wire RJ45 (1, 2, 3, 6) 4C

#### **CATEGORY 5e HYDRA, MALE PLENUM**

HM8A4T6-z-6-xT6-leg 568B 8-wire RJ45 8CHM8E4T6-z-6-xT6-leg 568A 8-wire RJ45 8CHM4T4T6-z-12-xT12-leg 100Base-T, 4-wire RJ45 (1, 2, 3, 6) 4C

(800) 345-8295 sales@shaxon.com

Shaxon Industries, Inc.

SHAXON

## **CATEGORY 5e PRODUCTS**

## **110 WIRING PRODUCTS**

#### **110 PLUGS**

 110PCC-1
 1-pair

 110PCC-2
 2-pair

 110PCC-3
 3-pair

 110PCC-4
 4-pair



## WALL MOUNT FRAME WITH CABLE TRAY WM110-300-CT

300-pair



#### VERTICAL CABLE MANAGER WITH CABLE TRAY WM110-VCM-CT

300-pair



## **RACK MOUNT 110 STYLE WIRE MANAGEMENT PANEL**

**MP110-WM** 19in wire management panel, 1U



#### **110 WIRE MANAGERS**

**WM-6BR** Manager with legs

**WM-6** Manager without legs



#### 110 IMPACT TOOL HT-315DR





## WALL MOUNT FRAME WITHOUT CABLE TRAY WM110-300-WCT

300-pair



## VERTICAL CABLE MANAGER WITHOUT CABLE TRAY

300-pair





WIRE DISTRIBUTION SPOOL Cross-connect wire management WDS Wire distribution spool



Shaxon Industries, Inc.



(800) 345-8295 sales@shaxon.com

# **110 WIRING PRODUCTS**

#### **110 BLOCKS WITHOUT LEGS**

WM110-50 WM110-100 WM110-300 50-pair 110 block 100-pair 110 block 300-pair 110 block



#### **RACK MOUNT 19IN 110 PANELS**

- MP110-100 MP110-200 MP110-300
- 100-pair panel, 1U 200-pair panel, 2U 300-pair panel, 3U



#### **110 BLOCKS WITH LEGS**

WM110L50 WM110L100 WM110L300 50-pair 110 block 100-pair 110 block 300-pair 110 block



110 CLIPS	
110IDC-3P	
110IDC-4P	
110IDC-5P	

3-pair 110 clip 4-pair 110 clip 5-pair 110 clip





#### **110 DESIGNATION HOLDER**

Field designation on 110 block **1110P** Holder with white labels

#### **RACK MOUNT 19IN 110 PANEL KITS**

Includes 110 clips,	holders and accessories
MP110-100K	100-pair panel, 1U
MP110-200K	200-pair panel, 2U
MP110-300K	300-pair panel, 3U



#### **110 KITS** Includes white label strips, label holders, legs,

base, C-4 and C-5 connectors. WM110-50K 50-pair WM110-100K 100-pai WM110-300K 300-pai

50-pair 110 block 100-pair 110 block 300-pair 110 block



#### 66 M TO 150 MOUNTING BRACKETS

66 block wall mounting **S89D** 

89D style mounting bracket **S89B** 89B style mounting bracket



23









Shaxon Industries, Inc.

66 M TO 150 BLOCKS

# INDUSTRIAL/ALL WEATHER PRODUCTS

Shaxon's industrial and all-weather patch cables are designed to protect ethernet connections from liquid and solid contaminants. The threaded plug/jack seal also minimizes the effects of industrial vibration.

#### **CATEGORY 5e INDUSTRIAL SEALED PATCH CABLES**

Designed for harsh industrial environments and outdoor use, Shaxon's sealed IA cables feature a threaded boot that provides a water tight seal when used with the IA Jack. Patch cables can be ordered in either an armored or unarmored construction. Replace zz with custom length.

### Unarmored, Shielded

C625IS-8zzBK Sealed Category 5e patch cable, 568B, UV and water resistant jacket, gel-filled interior

#### Armored, Shielded

**C625ISC-8zzBK** Sealed armored patch cable, 568B, UV and water resistant jacket with copper-clad shielding

#### CATEGORY 5e All-weather Standard Patch Cables

Designed for harsh industrial environments and outdoor use where the plug/jack interface does not require sealing, Shaxon's IA Cables feature a standard booted or non-booted RJ45 connection. Patch cables can be ordered in either an armored or unarmored construction. Replace zz with custom length.

## Unarmored

C625I-8zzBK	IA Category 5e patch cable, 568B,
	UV and water resistant jacket, gel-filled interior
C625I-8zzBK-1B	IA Category 5e patch cable, 568B with slide-on boots,
	UV and water resistant jacket, gel-filled interior

#### Armored C625IC-8zzBK

Armored IA Category 5e patch cable, 568B UV and water resistant jacket, gel-filled interior

#### **CATEGORY 5e INDUSTRIAL 568A/B JACK KIT**

For standard RJ45 patch cables BM6IA Category 5e, sealed



**CATEGORY 5e INDUSTRIAL PLUG KIT** 

For patch cable assemblies **UL124-IAK** RJ45



#### **CATEGORY 5e BULK INDUSTRIAL/ALL WEATHER CABLES** PVC Solid, 24AWG

 UV625-8BK-500
 4-pair UV-rated, 500ft box, black

 UV625-8GY
 4-pair UV-rated, 1000ft box, gray

UL625I-8BK UL625IC-8BK UL625IA-8BK 4-pair UV-rated, black 4-pair UV-rated, armored, black 4-pair UV-rated, armored, aluminum-shielded, black



Shaxon Industries, Inc.







CATEGORY 5e INDUSTRIAL SHIELDED COUPLER For standard RJ45 patch cables

BM6IAIC8 Category 5e RJ45



CATEGORY 5e INDUSTRIAL JACK COVER Seal unused ethernet ports BMJCA

Cover for BM6IA and BM6IAIC8



#### PVC Solid, Gel-Filled (Waterproof) 24AWG UL625I-8BK 4-pair UV-rated, black

#### **SHIPPING POLICY:**

FOB point: All orders are shipped FOB origin point unless pre-approved for FOB destination.

**Shipping method:** Unless specified at time of order, all shipments will be shipped pre-paid via the cheapest method or freight depending on the weight of the shipment.

**Shipping Discrepancies:** It is the buyer's responsibility to confirm the receipt of all items as indicated on the packing slip. Failure to report shipping discrepancies within ten (10) days of receipt will result in the order not being credited regardless of circumstances.

#### **RMA POLICY:**

All returns must have a Return Merchandise Authorization (RMA) number, must be in original condition and must be requested within thirty (30) days from the date of purchase. Any return for any reason other than defects or shipping discrepancies will be charged a fifteen percent (15%) restocking fee. Please note that CUSTOM CABLE ASSEMBLIES/CUSTOM PRODUCTS ARE NON-RETURNABLE AND NON-CANCELABLE.

#### **INVOICE:**

**Invoice Receipt:** In the event that the buyer does not receive any invoice by mail after ten (10) days upon receipt of shipment, the buyer shall request the invoice via registered mail, email or fax within fifteen (15) days of the billing date. Otherwise the invoice will be considered correct, full payment shall be fulfilled.

**Terms Invoices:** All N30 (Net 30) invoices are due thirty (30) days from shipping. All invoices become delinquent after (30) thirty days from date of shipping. As a condition of the sales agreement, a monthly finance charge of the lesser of one and a half percent(1.5%) per month or the maximum permitted by law will be added to all past due invoices until paid in full. All past due accounts over forty-five (45) days will be placed on hold until the balance is paid in full.

#### VENUE:

Shaxon Industries, Inc. sustains security interest on the merchandise stated above. Venue shall lie in Orange County, California, and the rights and obligations of the parties hereto shall be enforced in the state of California.

#### WARRANTY POLICY:

**Warranty:** Shaxon Industries, Inc. provides a lifetime (of the product) guarantee against defects and labor on all custom and off the shelf cables. Please note that CUSTOM CABLE ASSEMBLIES/CUSTOM PRODUCTS ARE NON-RETURNABLE AND NONCANCELABLE. Before using, buyer shall determine the suitability of the product for their intended use; buyer assumes all risks and liability in connection therewith. This warranty is not inclusive of labor for removal or reinstallation of products, and is void on any product reconfigured, installed improperly or installed in an improper environment, or misused as determined by engineering inspection of Shaxon Industries, Inc.

#### **PAYMENT POLICY:**

Shaxon Industries, Inc. accepts Visa, MasterCard, Discover, American Express, Checks and Money Orders. We do not add any credit card surcharges. Open account terms are available to qualifying resellers only - please contact your Account Manager at (800) 345-8295 for additional information.

#### **LIMITATION OF LIABILITY:**

IN NO EVENT SHALL SHAXON INDUSTRIES, INC., ITS SUBSIDIARIES OR AFFILIATES OR THEIR RESPECTIVE PARTNERS, OFFICERS, DIRECTORS, EMPLOYEES, SHAREHOLDERS, REPRESENTATIVES OR AGENTS (COLLECTIVELY, "SHAXON INDUSTRIES, INC.") BE LIABLE FOR DIRECT, SPECIAL, INCIDENTAL, CONSEQUENTIAL, PUNITIVE OR INDIRECT DAMAGES (INCLUDING BUT NOT LIMITED TO: LOSS OF DATA, USE OR PROFITS), HOWEVER CAUSED, WHETHER FOR BREACH OF CONTRACT, NEGLIGENCE, OR OTHERWISE, AND WHETHER OR NOT SHAXON INDUSTRIES, INC. HAS BEEN ADVISED OF THE POSSIBILITY OF ANY SUCH DAMAGES; YOU AGREE THAT SHAXON INDUSTRIES, INC., MAXIMUM LIABILITY FOR CERTAIN DAMAGES, SO THE ABOVE MAY NOT APPLY TO YOU TO THE EXTENT SUCH JURISDICTION'S LAW IS APPLICABLE TO THIS AGREEMENT.

#### Trademarks are the property of their respective owners.

©2017 Shaxon Industries, Inc. All rights reserved. The information in this document is subject to change without notice.

(800) 345-8295 sales@shaxon.com



Shaxon Industries, Inc.

